# Pressure Transmitter with Flush Diaphragm

## S M F

#### Main features

- Measuring ranges 0...0.6 bar to 0...200 bar
- All standard signals for industry, hydraulics and pneumatics
- Media temperature range -40°C to 100°C
- Shock and vibration-resistant > 1000 g shock, > 20 g vibration
- Compact and robust stainless steel design
- Degree of protection from IP65 (special version up to IP69K)
- Precision class 0.5 %



#### **Applications**

- Plant engineering and automation
- General industrial applications
- Food industry
- Dosage pumps
- Sanitary engineering
- Mechanical engineering
- Pneumatics
- Chemistry

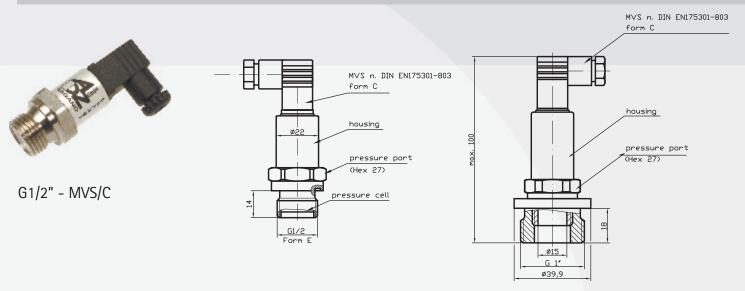
#### **Description**

The flush pressure transmitter has an oil-filled silicone sensor, which is laser-welded in stainless steel design. This robust and compact design is suited for relative, absolute or excess pressure measuring. It distinguishes itself by its high reliability, its media temperature range up to +100° C as well as its versatility.



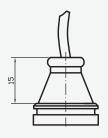
Specifications											
Pressure range											
Measuring range*, relative p	ressure	p [bar]	0,6	1,0	1,6	2,0	2,5	4,0	6,0	10,0	20,0
Overload pressure		p [bar]	3,0	3,0	4,0	4,0	7,0	7,0	15,0	15,0	30,0
Measuring range*, absolute p	ressure	p <sub>abs</sub> [bar]	1,0	2,0	2,5	6,0	10,0	20,0	40,0		
Overload pressure		p <sub>abs</sub> [bar]		4	7	15	15	30	100		
Measuring range*, absolute p	ressure	p <sub>abs</sub> [bar]		100	160	200					
Overload pressure		p <sub>abs</sub> [bar]	200	200	300	300					
1		1 405									
Electrical parameter											
·		signal			$U_s [V_{DC}]$	$R_{L}[k\Omega]$	$RA\left[\Omega\right]$				
Output signal * and	R <sub>A</sub> in Ohm	_	(2-wire,	3-wire)	932			$= < (U_s - 1)$	10V) / 0,02	Α	
maximum acceptable burden		010 V <sub>DC</sub>	(3-wire)		1232	> 5,0	^				
·	^	15 V <sub>DC</sub>			832	> 1,0					
			∕ <sub>pc</sub> ratiomet	ric	5 ±10%						
Response time * (10-90%)	t [ms]	< 1	DC .								
Withstand voltage	U [V <sub>DC</sub> ]	350	option 71	0							
			·								
Accuracy											
Accuracy @RT	% of the range	≤ 0,50**	option ≤	0,25							
	BFSL	≤ 0,125									
Non-linearity	% of the range	≤ 0,15									
Repeatability	% of the range	≤ 0,10									
Stability/year	% of the range	$\leq 0,10$				repeatabilit	y, zero-off	set- and fir	nal-offset		
(acc. to IEC 61298-2)											
Acceptable temperature rang	jes										
Measuring medium	T [°C]	-30100									
Ambience	T [°C]	-30100									
Storage	T [°C]	-40100									
Compensated range*	T [°C]	-2085									
Temperature coefficient within the compensated range											
Mean TC offset	% of the range										
Mean TC range	% of the range										
Total error	% of the range										
	% of the range	100°C 2,	00%								
Mechanical parameter											
Parts in contact with the mea	suring medium	*stainless s									
Housing*			stainless s								
Shock resistance	g		1000		C 68-2-32						
Vibration resistance	g		20			nd IEC 68-2	2-36				
Mass	m [g]		80-120		g on design						
CE - conformity	EC Directive 89/336/EWG										
IP system of protection	IP system of protection The IP system of protection as specified in the data sheets generally applies, with their mating plug connected.  Relative pressure transmitters usually require a ventilated mating plug and/or cable to aloow for pressure										
	•						_				
	compensation. From a pressure range of 60bar, a ventilated mating plug and/or cable is not necessarily required.										

#### Configurations -examples- SMF with MVS/C



#### Connectors\*

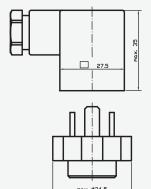




male socket M12x1 (S 763)



MVS/A DIN EN 175301-803



MVS/C



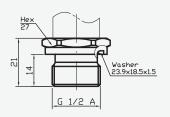


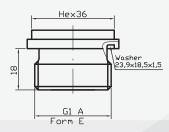


#### **Pressure Connections\***

G 1/2 A; DIN 3852; Form E

G 1 A; DIN 3852; Form E



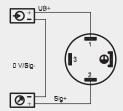


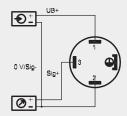
<sup>\*</sup> custom-made adjustments acc. to pressure connections and connecting options are possible

# S M F Pressure Transmitter with Flush Diaphragm

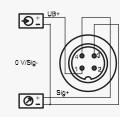
### Electrical Connections\* (left: 2-wire, right: 3-wire)

MVS/A DIN EN 175301-803

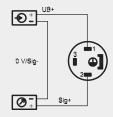


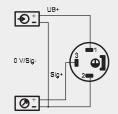


male socket ov/sig-M12x1 (S 763)

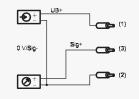


MVS/C DIN EN 175301-803





cable output



Legend

Order power supply

consumer

Description

Descri

### \* custom-made adjustments acc. to pressure connections and connecting options are possible

#### **Product line** DS4 **Electronic Pressure Switch** SMC Pressure Transmitter with CANopen Interface DPSX9I Intrinsically Safe Electronic Pressure Switch for Current SME Pressure Transmitter in Miniature Design DPSX9U Intrinsically Safe Electronic Pressure Switch for Voltage SMF Pressure Transmitter with Flush Diaphragm PS1 Level Sensor **SMH** High Pressure Transmitter PSX2 Intrinsically Safe Level Sensor SML Pressure Transmitter for Industrial Application SHP High Precision Pressure Transmitter SM<sub>0</sub> Pressure Transmitter in Mobile Hydraulics Low Pressure Transmitter in Short and Compact Design SMS **OEM Pressure Transmitter for Hydraulics and Pneumatics** SIS Low Pressure Transmitter for Industrial Application SMX SIL Intrinsically Safe Pressure Transmitter for Industrial Application SKE High Temperature Pressure Transmitter with Detached Electronics TPS Multi-Function Transmitter for Pressure and Temperature SKL High Temperature Pressure Transmitter with Cooling Fins



Phone: +49 (0) 35 205 / 59 69-30 • Fax: -59 Email: info@adz.de www.adz.de Your contacts sales department: Lutz Reinhardt Marion Hotz